#### Twin Cooker

| Model              | KNW509SL             |
|--------------------|----------------------|
| Capacity           | 1.8L (0.9L x 2)      |
| Power              | 450W*2=900W          |
| Voltage            | 220V - 240V; 50-60Hz |
| Inner Pot Coating  | Da kin™ (Japan)      |
| Inner Lid Material | Stainless Steel 304  |
| Product Material   | Plastic and metal    |
| Standard Colour    | Black with metal     |
| UI                 | Touch IMD            |

#### Blender

| Model                     | EM130WH / 131BK           |
|---------------------------|---------------------------|
| Capacity                  | 1.25L                     |
| Voltage                   | 220-240V-50Hz             |
| Wattage                   | 350W                      |
| Switch Control            | 3-speed Knob              |
| Safety Lock Function      | Yes                       |
| Jug Material              | Plastic                   |
| Product Dimension (WxDxH) | 372x516x336               |
| Colour                    | White / Black             |
| Accessories               | 1.25L Plastic Jug, Miller |

#### Digital Rice Cooker

| Model                       | KS-C186-GL  | KS-E185-WH           |  |
|-----------------------------|---|----------------------|--|
| Capacity                    | 1.8L  |                      |  |
| Voltage / Frequency         | 220V ,  | <sup>7</sup> 50Hz    |  |
| Power                       | 830W  |                      |  |
| Dimension (L/W/H)           | 381.1 x 286 x 253.4 (mm)  | 407 x 292 x 263 (mm) |  |
| Net Weight                  | 3.92 kg 4.24 kg   |                      |  |
| Inner Pot                   | 1.8mm thickness, Non-stick Inner Pot  |                      |  |
| Control Type                | Electronic  |                      |  |
| Display Mode                | LED   |                      |  |
| Timer ON                    | 24 hrs 15 hrs   |                      |  |
| Removable Cover / Inner Lid | Yes Yes   |                      |  |
| Cooking Function            | "13 Pre-Program Menus" "10 Pre-Program Menus"   |                      |  |
|                             | Sweet Cook, Congee, Steam, Claypot Mixed Grains   |                      |  |
|                             | Preset, Keep Warm, Soup / Porridge, Cake, Quick Cook, Refine Cooking, Reheat, Self-Cleaning |                      |  |
| Accessories                 | Spatula, Steam Rack, Saddle, Rice Measuring Cup and Cord Provider                           |                      |  |

#### **Stand Mixer**

| Model                | EMS60WH        | EMS80WH             |
|----------------------|----------------|---------------------|
| Mixing Bowl Capacity | 3.4L           | 4.0L                |
| Switch Control       | Yes            | Yes                 |
| Voltage              | 220V-240V~50Hz | 220V-240V~50Hz      |
| Wattage              | 300W           | 350W                |
| Accessories          | Whip, Beater,  | S/steel Bowl, Whip, |
|                      | Dough Hook     | Beater, Dough Hook  |

#### **Hand Mixer**

| Model       | EMH55WH   |  |
|-------------|---|--|
| Voltage     | 220V-240V   |  |
| Wattage     | 300W  |  |
| Speed Level | 5 Speeds  |  |
| Accessories | Storage Box, S/steel Twin Beater,                 |  |
|             | S/steel Twin Kneader                              |  |
| Rating      | Continuous (Repetition of 5 mins on, 20 mins off) |  |

#### Conventional Type Rice Cooker

| 71                |   |                |                |                |
|-------------------|---|----------------|----------------|----------------|
| Model KSH         | 108SPK/SSL/GWH                          | 188SPK/SSL/GWH | 228SPK/SSL     | 288SPK/SSL     |
| Capacity (Litre)  | 1.0L (5 cups)                           | 1.8L (10 cups) | 2.2L (12 cups) | 2.8L (15 cups) |
| Voltage           | 220V-240V, 50/60Hz                      |                |                |                |
| Power Consumption | 485W                                    | 700W           | 850W           | 1000W          |
| Lid               | Stainless Steel (SPK/SSL), Glass (GWH)  |                |                |                |
| Accessories       | Rice Spatula, Measuring Cup, Steam Rack |                |                |                |

#### Commercial Type Rice Cooker

| Model             | KSH458CWH                   | KSH668CWH      | KSH858CWH      | KSH1008CWH      |
|-------------------|-----------------------------|----------------|----------------|-----------------|
| Capacity (Litre)  | 4.5L (25 cups)              | 6.6L (42 cups) | 8.5L (52 cups) | 10.0L (62 cups) |
| Voltage           | 220V-240V, 50/60Hz          |                |                |                 |
| Power Consumption | 1500W                       | 2500W          | 2800W          | 2800W           |
| Lid               | Stainless Steel             |                |                |                 |
| Accessories       | Rice Spatula, Measuring Cup |                |                |                 |

#### Personal Blender

| Model       | EM-60PM-WH                                      |
|-------------|---|
| Voltage     | 220V-240V                                       |
| Wattage     | 300W  |
| Blade       | Stainless Steel                                 |
| Accessories | Cap Cover, Portable Bottle                      |
| Safety      | Safety Lock, Anti-slip                          |
| Rating      | Continuous (Repetition of 1 min on, 3 mins off) |

#### Jug Kettle

| Model               | EKJ172ST       | EKJ17K/P       |
|---------------------|----------------|----------------|
| Power Source        | 220V-240V~50Hz | 220V-240V~50Hz |
| Light Indicator     | Yes            | Yes            |
| Boil-Dry Protection | Yes            | Yes            |
| Capacity (Litre)    | 1.7L           | 1.7L           |
| Power Consumption   | 1850W-2200W    | 1850W-2200W    |
| Safety Lock Lid     | Yes            | Yes            |



#### SHARP ELECTRONICS (MALAYSIA) SDN. BHD. (No.356997-H)

No.1A, Persiaran Kuala Langat, Section 27, 40400 Shah Alam, Selangor Darul Ehsan.









## Food Tastes Better MEALS GET HEALTHIER

**SHARP** 

• WITH SHARP KITCHEN APPLIANCES •



### TWIN COOKER More options in shorter time





- Up to 4 dishes multiple cooking
- 11 smart cooking programs: rice, grain, pilaf, congee, soup, porridge, steam, stew, bake, fry, DIY
- Removable inner lid & steam valve for easy cleaning

Accessories:

Non stick inner pot, stainless steel pot, soup ladle, rice spoon








Saves Energy Keep Warm Adjustable Cooking Time

1ST DUAL MULTI-COOKER



#### HIGH QUALITY INNER POT

The inner pot is designed with 5 different functional layers to ensure heat circulation in the pot is uniform during each cooking.





#### **COMMERCIAL TYPE** RICE COOKER

KSH458 / 688 / 858 / 1008CWH



- Capacity: 4.5L / 6.6L / 8.5L / 10.0L
- Auto cook
- Keep warm function
- Large capacity
- Cook / Warm light indicator

Accessories:

Rice spatula, measuring cup



6.6L - KSH688CWH









#### **BLENDER** EM130WH/EM131BK

- Jug Capacity: 1.25L
- 3-speed selector with pulse for precise blending control (Rotary switch)
- Mill set attached



- Non-removable SUS blade base
- With Safety Lock function
- With Filter Cap function





JUG KETTLE EKJ17P/EKJ17K

- Capacity: 1.7L
- Contemporary design
- · Safety Lock Lid
- Boil-dry protection



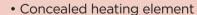
- Auto cut-off when water is boiled
- On / Off Switch with Light Indicator
- Genuine Strix Safety Control



#### JUG KETTLE EKJ172ST

- Capacity: 1.7L
- Stainless steel
- 360° cordless
- Boil-dry protection
- Removable filter





• Water gauge with light indicator

• Automatically turns off when water boils









## **GENERAL SMALL APPLIANCES** Tiny kitchen helpens



#### CONVENTIONAL TYPE RICE COOKER

KSH108 / 188 / 228 / 288

- Capacity: 1.0L / 1.8L / 2.2L / 2.8L
- Auto cook
- Keep warm function
- Cook / Warm light indicator

1.0L - KSH108SPK

1.8L - KSH188SPK

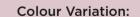
2.2L - KSH228SPK

2.8L - KSH288SPK

Non-stick inner pot

Accessories:

Rice spatula, measuring cup, steam rack





I.OL - KSH108GWH 1.8L - KSH188GWH



\*Stainless steel lid



1.8L - KSH188SSL 2.2L - KSH228SSL 2.8L - KSH288SSL

\*Stainless steel lid



1.0L - KSH108SSL





- Large LED display
- 24-hour timer
- Removable inner lid
- 1.8mm thick inner pot with non-stick coating feature
- Various menu selections: Keep warm, preset, porridge, sweet cook, quick cook, refine cooking, congee, steam, soup, reheat, cake, claypot, self-cleaning

#### Accessories:

Spatula, steaming rack, saddle, rice measuring cup and power cord provided.



Various Menu Selections



Large Screen Display



24-hour Timer

KS-C185-WH

- Large LED display
- 15-hour timer
- 1.8mm thick inner pot with non-stick coating feature
- Various menu selections: Keep warm, preset, mixed grains, cake, quick cook, refine cooking, soup / porridge, self-cleaning, reheat

#### Accessories:

Spatula, steaming rack, saddle, rice measuring cup and power cord provided.



Various Menu Selections



Large Screen Display



15-hour Timer



# TIFFANY BLUE SERIES Quick homemade breakfasts



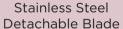




#### PERSONAL BLENDER EM-60PM-WH

- 2 pcs 600ml Personal Tumbler (BPA Free)
- By simply fixing the bottle to the blender, Sharp Personal Blender is ready to blend!
- Less parts, less time to clean up
- Blend it healthy, quick and easy







Blending & Breaking Ice



Safety Lock

Anti-slip Feet



#### HAND MIXER EMH-55-WH

- 300 Watt
- 5-speed selector with turbo function
- Stainless steel beater x2
- · Stainless steel knead dough hook







Hand Mixing



5-Speed Levels

#### Accessories:

- 1. Storage box
- 2. Stainless steel twin beater
- 3. Stainless steel with kneader



#### Accessories:

Beater, whisk and dough hook

# MIXER Probakers at home



#### MIXER EMS80WH



- Bowl capacity: 4L
- Mixing head with stainless steel decoration
- Stainless steel bowl
- Splash guard is available
- Variable speeds control
- Plastic body

#### • Come with dough hooks & hand blender • 5-speed control

Cord storage

• Bowl capacity: 3.4L

• Turbo power boost

MIXER

EMS60WH

- Positive beater lock
- Ergonomic design
- Auto-rotating bowl and stand

#### Accessories:

2 pcs of beaters & 2 pcs of dough hooks